

MARKETING MATERIAL

UBAM - ABSOLUTE RETURN FIXED INCOME

Class APHC USD (capitalisation share)

Factsheet | March 2024

FUND CHARAC	TERISTICS

Fund domicile	LUXEMBOURG
SFDR Classification	Art. 8
Currency	USD
NAV	121.21
Modified Duration	3.93
Yield to maturity *	6.58 %
Fund's AUM	EUR 122.94 mio
Track record since	30 October 2014
Minimum investment	-
Subscription	Daily
Redemption	Daily
Price publication	www.ubp.com
Management fee	0.50 %
Number of holdings	111
ISIN	LU1088685117
Telekurs	24880071
Bloomberg ticker	UGAPHCU LX
Index	ICE BofA Fed Funds - RI - USD

The index is for information purposes only. The investment objective does not aim at replicating the benchmark.

(*)Yield to maturity in the base currency

SPECIFIC RISKS

Bond-connected risk, counterparty risk, credit risk, currency risk, emerging markets risk, ESG and sustainability risk, liquidity risk, political and social risk

Further information on the fund's potential risks can be found in the prospectus or in the Key Investor Information Documents or Key Information Documents available on www.ubp.com. Any capital invested may be at risk and investors may not get back some or all of their original capital

	Fund	Index
ESG Quality Score	6.95	
Environmental	6.88	
Social	5.49	
Governance	6.49	
Weighted Average Carbon Intensity*	49.90	
Weighted Average GHG Intensity**	232.85	

Source: @2024 MSCI ESG Research LLC - Reproduced by permission. '(tons C02e/\$M Sales) - corporate issuers **(tons C02e/\$M GDP Nominal) - sovereign issuers

GLOBAL CREDIT PORTFOLIO

ABOUT THE FUND

The Fund seeks to grow your capital and generate income primarily by investing in worldwide bonds, money market instruments, fixed income and currency derivatives.

It is an actively managed, well diversified portfolio.

The Fund is allowed to invest without limits in currencies other than its base currency (Euro). These investments may or may not be hedged at the investment manager's discretion.

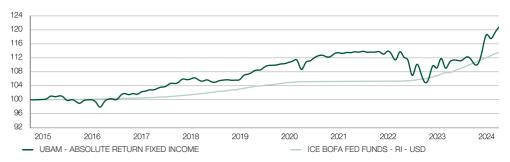
The Fund may invest up to:

- 80% of its net assets in High vield
- 60% of its net assets in Emerging markets
- 20% of its net assets in Asset backed securities
- 20% of its net assets in Equity

- 20% of its net assets in Contingent Convertible capital bonds (CoCos).

High yield bonds are issued by companies whose business is more sensitive to the economic cycle and pay higher interest. The return on such securities, in the same way as their level of risk, is therefore higher than traditional bond products.

PERFORMANCE EVOLUTION USD (NET OF FEES)



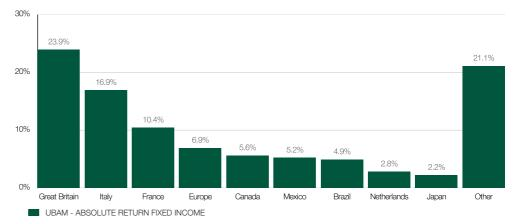
Performance over 10 years or since inception. Source of data: UBP. Exchange rate fluctuations can have a positive or a negative impact on performance. Past performance is not a reliable indicator of future results. The value of investments can fall as well as rise.

PERFORMANCE HISTORY USD (NET OF FEES)

`	,					
March 2024	YTD	2023	2022	2021	2020	2019
1.50 %	1.80 %	8.64 %	-4.19 %	0.42 %	2.46 %	5.09 %
0.40 %	1.34 %	5.20 %	1.68 %	0.08 %	0.39 %	2.22 %
3 months	6 months	1 year	3 years	5 years	10 Years	Since inception
1.80 %	9.42 %	9.20 %	6.38 %	12.37 %		21.21 %
1.34 %	2.70 %	5.39 %	8.47 %	10.67 %		15.27 %
	2024 1.50 % 0.40 % 3 months 1.80 %	2024 YTD 1.50 % 1.80 % 0.40 % 1.34 % 3 months 6 months 1.80 % 9.42 %	2024 YTD 2023 1.50 % 1.80 % 8.64 % 0.40 % 1.34 % 5.20 % 3 months 6 months 1 year 1.80 % 9.42 % 9.20 %	2024 YTD 2023 2022 1.50 % 1.80 % 8.64 % -4.19 % 0.40 % 1.34 % 5.20 % 1.68 % 3 months 6 months 1 year 3 years 1.80 % 9.42 % 9.20 % 6.38 %	2024 Y1D 2023 2022 2021 1.50 % 1.80 % 8.64 % -4.19 % 0.42 % 0.40 % 1.34 % 5.20 % 1.68 % 0.08 % 3 months 6 months 1 year 3 years 5 years 1.80 % 9.42 % 9.20 % 6.38 % 12.37 %	2024 Y1D 2023 2022 2021 2020 1.50 % 1.80 % 8.64 % -4.19 % 0.42 % 2.46 % 0.40 % 1.34 % 5.20 % 1.68 % 0.08 % 0.39 % 3 months 6 months 1 year 3 years 5 years 10 Years 1.80 % 9.42 % 9.20 % 6.38 % 12.37 % 10 Years

Since launch. Source of data: UBP. Exchange rate fluctuations can have a positive or a negative impact on performance. Past performance is not a reliable indicator of future results. The value of investments can fail as well as rise. Past performance figures are stated in the currency of the share class and calculated with dividends reinvested; they are free of ongoing charges. The calculation does not take into account sales commissions and other fees, taxes and applicable costs to be paid by the investor. For example, with an investment of EUR 100, the actual investment would amount to EUR 99 in the case of an entrance fee of 1%. At investor level, additional costs may also be incurred (e. g. front-end load or custody fee charged by the financial intermediary).

COUNTRY BREAKDOWN

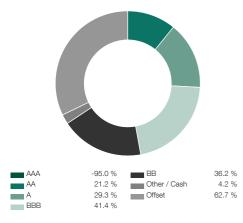


Please see important information at the end of this document. / Source of the data: UBF

UBP PRODUCT INFORMATION | UBPFUNDS@UBP.CH | 96-98 RUE DU RHÔNE | CH-1211 GENEVA 1 | WWW.UBP.COM

UBAM - ABSOLUTE RETURN FIXED INCOME

RATING ALLOCATION



Source of data: UBP

ADMINISTRATION

Management Company

UBP Asset Management (Europe) S.A., 287-289, route d'Arlon, L-1150 Luxembourg

General distributor, Swiss representative and Swiss paying agent

Union Bancaire Privée, UBP SA, 96-98 rue du Rhône, CH-1211 Geneva 1

Administrative agent, registrar and transfer agent

CACEIS Bank Luxembourg Branch, 5, allée Scheffer, L-2520 Luxembourg

Custodian bank

BNP Paribas S.A. Luxembourg Branch 60 avenue J.F. Kennedy, L-1855 Luxembourg

Auditor

Deloitte Audit S.à.r.l, 20 Boulevard de Kockelscheuer, L-1821 Luxemboura

Legal form

UBAM is a Luxembourg SICAV (UCITS, Part I of the Luxembourg law of 17/12/2010)

MAIN HOLDINGS

Asset	Coupon	Maturity	Fund weight
UNITED KINGDOM 3.75 23-53 22/10S	3.8%	22.10.2053	7.5%
UBAM - STRATEGIC INCOME ZC USD			7.3%
UNITED KINGDOM 4.5 23-28 07/06S	4.5%	07.06.2028	6.1%
BUNDSOBLIGATION 2.1 24-29 12/04A	2.1%	12.04.2029	5.9%
MEXICO 7.75 11-31 29/05S	7.8%	29.05.2031	5.3%
GERMANY 2.2 23-28 13/04A	2.2%	13.04.2028	4.4%
GERMANY 4.75 98-28 04/07A	4.8%	04.07.2028	3.9%
BRAZIL 10.00 18-29 05/01S	10.0%	01.01.2029	3.7%
UBAM-HYBRID BOND ZC USD			2.1%
SOCIETE GENERALE SA FL.R 20-26	1.1%	21.04.2026	1.4%
			Source of data: UBP

PORTFOLIO COMPOSITION MONTHLY EVOLUTION

	March	February	January	December	November
Weight of the top ten holdings	47.48 %	46.29 %	43.72 %	44.81 %	43.22 %
Number of holdings	111	112	118	123	122

Source of data: UBP

REGISTRATION AND DOCUMENTATION

Countries where Distribution is Authorised

Depending on the country, certain share classes may or may not be registered for public distribution. The registered share classes are recorded in a Key Investor Information Document (KIID). Investors are invited to inform themselves about the registered share classes or to request copies of the relevant KIIDs from the fund's headquarters, the general distributor (Union ncaire Privée, UBP SA, Geneva), or from the local representative for their country.

Registered Office	UBP Asset Management (Europe) S.A., 287-289, route d'Arlon, L-1150 Luxembourg
Representatives	
Austria	Erste Bank der Österreichischen Sparkassen AG, 21 Graben, A-1010 Wien
Belgium	Caceis Belgium Fund Administration Service & Technology Network Belgium, Avenue du Port 86 C, b320, B-1000 Bruxelles
France	Caceis Bank, 1-3, Place Valhubert, F-75206 Paris Cedex 13
Italy	State Street Bank S.p.A., con sede legale in Via Ferrante Aporti, 10, 20125 Milano Allfunds Bank S.A., via Santa Margherita 7, 20121 Milano BNP Paribas Securities Services, Succursale di Milano, con sede in Milano, Piazza Lina Bo Bardi 3, 20124 Milano
Portugal	BEST - Banco Electronico de Serviço Total S.A., Praça Marquês de Pompal, no. 3 - 3° 1250 - 161 Lisboa
Singapore	Union Bancaire Privée, UBP SA, Singapore branch, Level 38, One Raffles Quay, North Tower, Singapore 048583
Spain	Allfunds Banks S.a., 57 Nuria, E-28034 Madrid UBP Gestion Institutional S.A., Avenida Diagonal 520 2°, 2a-B, E-08006 Barcelona
Sweden	Skandinaviska Enskilda Banken AB (PUBL) ("SEB"), 106 40 Stockholm
Switzerland	Union Bancaire Privée, UBP SA, 96-98 rue du Rhône, CH-1211 Genève 1
United Kingdom	Union Bancaire Privée, 26-37 Seymour Mews, London, W1H 6BN
OTHER COUNTRIES	Countries where distribution is authorised : Finland, Netherlands

GLOSSARY

Benchmark

Index used as basis for measuring the performance of an investment fund. Also called reference index or comparison index.

Derivatives

Derivatives are financial instruments whose prices depend on the price movements in a Derivatives are intaricial instruments whose prices depend on the price movements in a reference variable, known as the underlying. Underlying assets may be shares, equity indices, government bonds, currencies, interest rates, commodities like wheat and gold, or also swaps. Derivative financial instruments may be unconditional forward transactions or they may be options. They are traded either on futures and options exchanges on standardised terms, or over-the-counter (OTC) on freely negotiated terms. Changes in the price of the underlying lead in certain situations to considerably higher price fluctuations in the derivative. Derivatives can be used to hedge against financial risks, to appear late on price obspace (trading) or to take advantage of arise difference between to speculate on price changes (trading) or to take advantage of price differences between markets (arbitrage).

Duration

Duration is the average time to payout. This key figure is used to measure the influence of interest rate movements on the price of a bond or bond fund. Duration is defined in years (e. g. 3-year duration means that the value of a bond would increase by 3% if interest rates fall by 1% and vice versa).

High-vield bond

Bonds with high interest rates and high risk exposure. The issuers of such securities are often companies with a low credit rating.

High-yield fund A fund for high-yield bonds (i.e. bonds with low credit ratings).

Investment grade

A rating provides information about the creditworthiness of a debtor. The higher the rating, the less likely the debtor is to default. A distinction is made between high-quality (investment grade) and speculative bonds (high-yield or junk bonds). For investment-grade bonds, Standard & Poor's issues ratings from AAA to BBB, while Moody's ratings range from Aaa to Baa.

Credit default swap (CDS)

A credit default swap (CDS) is a kind of insurance against the risk of credit default. Upon conclusion of a credit default swap agreement, the protection seller pledges himself to pay compensation to the protection buyer if a specified credit event occurs (eg default or late payment). In return, the protection seller receives a premium. The amount of the CDS premium depends primarily on the creditworthiness of the reference debtor, the definition of the credit event and the maturity of the contract.

THIS IS A MARKETING DOCUMENT. It reflects the opinion of Union Bancaire Privée, UBP SA or any entity of the UBP Group (hereinafter "UBP") as of the date of issue. It is not intended for distribution, publication, or use in any jurisdiction where such distribution, publication, or use would be unlawful, nor is it directed at any person or entity at which it would be unlawful to direct such a document. This document has been made on a best-effort basis, is furnished for information purposes only and does not constitute an offer or a recommendation to purchase or sell any security, unless

This obcurrent has been made on a best-end basis, is turnished basis, and the present discussion independent decisions regarding any securities or financial instruments mentioned herein. Before entering into any transaction, each investor is urged to consider the suitability of the transaction in relation to his particular circumstances and to independently review, with professional advisors as necessary, the specific risks incurred, in particular at financial, regulatory and tax levels. The information and analysis contained herein has been based on sources believed to be reliable. However, UBP does not guarantee its timeliness, accuracy, or completeness, nor does it accept any liability for any loss or damage resulting from its use. All information and opinions are subject to change without notice. **PAST PERFORMANCE IS NO GUARANTEE OF**

Please see important information at the end of this document. / Source of the data: UBF

UBP PRODUCT INFORMATION | UBPFUNDS@UBP.CH | 96-98 RUE DU RHÔNE | CH-1211 GENEVA 1 | WWW.UBP.COM

UBAM - ABSOLUTE RETURN FIXED INCOME

CURRENT OR FUTURE RETURNS. This document has not been produced by UBP's financial analysts and is not to be considered as financial research. The investments mentioned herein may be subject to risks that are difficult to quantify and to integrate into the valuation of investments. The present document constitutes neither an offer nor a solicitation to subscribe for shares in the fund(s) or sub-fund(s) mentioned, in any jurisdiction where such an offer or solicitation would not be authorised, or to any person to whom it would be unlawful to make such an offer or solicitation. It does not replace the prospectus or any other legal documents that can be obtained free of charge from the registered office of the funds. Any subscriptions not based on the fund's latest prospectus, KIID or annual or semi-annual reports shall not be acceptable. This document is confidential and intended only for the use of the parson to whom it way addivered. This document is provided for the parson to whom it ways delivered. This document may not he reproduced (in whole or in part) or delivered to any other parson without the parson you do LIPP.

The Swiss representative and paying agent is Union Bancaire Privée, UBP SA, 96-98, rue du Rhône, P.O. Box 1320, 1211 Geneva 1, Switzerland (UBP). The prospectus, articles of association, KIID and annual and semi-annual reports may be obtained free of charge from UBP as well as from UBP Asset Management (Europe) SA, 287-289 route d'Arlon, 1150 Luxembourg, Grand

In Switzerland, UBP is authorised and regulated by the Swiss Financial Market Supervisory Authority (FINMA); in the United Kingdom, it is authorised by the Prudential Regulation Authority (PRA) and regulated by the Financial Conduct Authority (FCA).